
## AZOMITE®RESEARCH SNAPSHOT

### **TURF**





TAKEN JUNE 2016 WHEN THE VISUAL COLOR BENEFIT OF THE AZOMITE APPLICATION WAS EVIDENT. PLOTS RECEIVING AZOMITE IN ADDITION TO FERTILIZER WERE A SLIGHTLY DARKER GREEN THAN UNTREATED CONTROL TREATMENTS.

A REPLICATED Completely Randomized Block Design (CRBD) research study was conducted by Dr. Joey Young, assistant professor of turfgrass science at Texas Tech University on The Rawls Golf Course in Lubbock, TX in 2016 on an established "TifSport" hybrid bermudagrass fairway. All plots received soluble fertilizer (20-5-25) at 1 lb/1,000 ft² and Polyon™ (CR 20-0-20) at 1 lb/1,000 ft² in early spring. The control plots received no other fertilizer through the growing season. The fertilizer-only plots received Contec DG™ (18-9-18) at 1 lb/1,000 ft² in early June, and the AZOMITE plots got the same rate of Contec DG plus 1.2 lb/1,000 ft² of AZOMITE or 2.4 lb/1,000 ft² of AZOMITE applied at the same time. Soil tests and clipping analysis were conducted several times during the season. Visual turf ratings, light box digital imagery, and NDVI instrument readings were used to produce ratio vegetation index (RVI) and spectral reflectance data. At the end of the season, root cores were taken from each plot, then washed, dried, and longest root measurements and root mass were recorded.

TREATMENT GROUP	Dry Root Mass (g)	% Increase over Control	% Increase over Contec DG Alone
Untreated Control	0.2988		
Contec DG alone	0.3725	25%	
Contec DG + 1.2 lbs/1,000 ft <sup>2</sup> AZO	0.4925	65%	32%
Contec DG + 2.4 lbs/1,000 ft <sup>2</sup> AZO	0.55	84%	48%

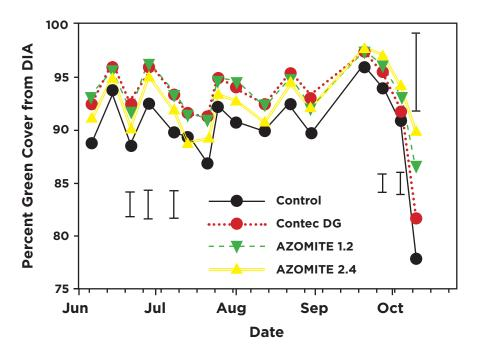
There were no statistical differences in root length or root mass with any treatments. However, the dry root mass did have a numerical increase as Azomite was applied and rate increased.

# AZOMITE® BENEFITS AT A GLANCE

- Normalized
   Difference
   Vegetation Index
   (NDVI) on October
   10 for the AZOMITE
   plots had significantly
   higher NDVI than
   Contec DG alone
   or the untreated
   control plots.
- The spectral analysis from RapidScan CS-45 ratio vegetation index (RVI) was statistically different for the lower rate of AZOMITE compared to the untreated control.
- Six of the 11 elements in tissue tests were higher in the high rate of AZOMITE compared to the fertilizer only plots
- All 25 elements tested in the soil showed an increase in the AZOMITE plots (except pH, which stayed the same) in July.
- 12 elements tested in the soil showed an increase in the AZOMITE plots in November.

#### **AZOMITE® SNAPSHOT**

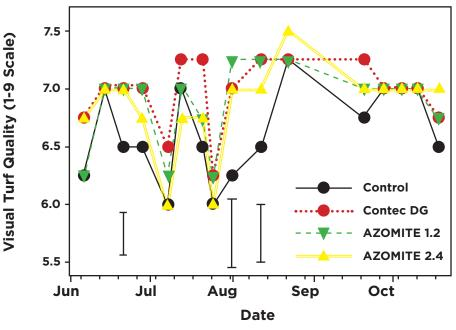




#### Percent green cover from digital image analysis.

The higher green cover ratings at the end of the season can equate to longer play plus improved turf health and vigor later in the season.

Error bars are provided for dates that had significant differences at a P-value ≤ 0.20. Means further apart than the error bars are significantly different at the lowest α possible.



#### Visual turf quality rated on NTEP

1-9 scale (9 = best; 1 = poorest; 6 minimum acceptability)

On several dates, the AZOMITE treatments showed improved turf quality ratings, which were significantly improved over the control, and also better than the fertilizer-only treatments on the September and final readings.

Error bars are provided for dates that had significant differences at a P-value ≤ 0.20. Means further apart than the error bars are significantly different at the lowest a possible.

WHAT IS AZOMITE\*? AZOMITE is a uniquely natural mineral product mined in central Utah, USA. For more than 70 years, crop producers have used AZOMITE to support plant growth and vitality. AZOMITE is OMRI and CDFA listed for use in certified organic production. Research shows AZOMITE increases yield, grade out and quality in agricultural crops; increases nutrient availability in the soil and uptake in plants and turf, and contains minerals that may improve a plants natural ability to handle stress, while increasing the plant's capacity to withstand drought and temperature fluctuations.